

CONTEST COORDINATOR MANUAL



TABLE OF CONTENTS

 Mission/Purpose3
Instructions + Tips
 Application Forms15
°Judging Forms23
• Prize Order Form27
OPromo Documents



ORTLEF STUDENT CONTESTS



Mission Statement:


The Oregon Right to Life Education Foundation contest program provides the opportunity for pro-life students to engage in the creative process in a way that inspires excellence and lifelong advocacy.

Purpose:

Contribute - When students enter the contest, they feel that they are making a difference in the effort to protect human life. Their age prevents them from participating in many pro-life activities, but the contests are something that they actually <u>can</u> do.

Develop Skills - When children learn how to research information and communicate ideas clearly, especially through writing and public speaking, this equips them with skills that they will need throughout their lifetime.

Learn - The contests enable young people to learn valuable information that they can share with their peers. The contests also motivate them to become more involved in pro-life activities.



C O N T E S T C O O R D I N A T O R S


To inspire, educate, and create life-long advocates, starting at the earliest ages, and to use the contests as an opening of dialogue between students and family, friends, peers, and acquaintances sharing their excitement and knowledge about the need to protect life.


Description:

Contests consist of

- 1. Drawings: K-12th (Completed using pencils, crayons, pastels, ink-pen and/or painting; 7 divisions)
- 2. Graphic Design: 9th-12th (Completed using computer platforms or digital software; 1 division)
- 3. Essays: 5th-12th (3 divisions)
- 4. Film Production: Ages 10-18+ (3 divisions)
- 5. Short-Form Video: Ages 14+ (1 division)
- 6. Oratory: 11th-12th (1 division)

At county/area level, the following divisions are managed by the contest coordinator: Drawings, Essays, and Oratory. Film production and short-form video entries will be sent directly to the ORTLEF office. All contest entries will be judged accordingly with the county, requiring administration of a panel of three judges. Entries will be completed with adherence to the Contest Theme, set forth by the ORTLEF state coordinator for the corresponding year. The Drawing and Essay contest will have a county deadline of January 16, 2026. Coordinators will set their own deadline for the Oratory Contest. All first-place county winners will thereby be sent to ORTLEF, along with a completed Prize Order Form.





INSTRUCTIONS + TIPS



D R A W I N G / E S S A Y I N S T R U C T I O N S

Preparation

- Review contest rules on application forms: notice the Local Drawing Contest Application Form should be printed on cardstock. Drawings will be made on the back of the contest application form - Essays and Computer drawings need to be attached with either tape or staples.
- Make your lists: all persons assisting you, including their contact information, also all entities or groups that will be participating, promoting, or potentially participating in your contests.
- Write on the announcement posters: preferred contact information and deadline of January 16, 2026.
- Identify & make a list of your judges: contact to verify that there are a sufficient number of judges available; recruit additional judges if necessary.
- Set your date & judging parameters: after you determine whether you want collective judging all in one place, or, plan to send entry copies home with judges, share those plans and dates with the judges. Communicate these in advance so that your winning entries can be sent to the ORTLEF office by the state deadline of February 2, 2026.

Promotion


- Deliver announcement posters to places of participation: distribute posters, application forms, and prize information to schools, churches, homeschool groups, religious education classes, and all that you've identified as participants or potential participants.
- Communicate procedures with Contest participant groups: include instructions to have their students
 write their name, county, school, phone number, and grade on the Local Contest Drawing and Essay
 Application. For the essays, encourage students to also lightly write their names on the back of their
 entries (not the front). This is for identification purposes in case the essay entries get separated from
 their application forms.
- Encourage participation : mention the cash prizes and the display of winners' entries at the Conference; be sure to invite them to attend the Conference.
- Perform follow-up calls/visits: to encourage participation and answer any questions; this is something
 assistants can do, particularly with those groups they initially contacted.

D R A W I N G / E S S A Y I N S T R U C T I O N S

Production

- Collect entries for judging: You or your assistants collect the contestant entries and student
 application forms on or shortly after the deadline date you originally set; make copies of entries as
 needed and the appropriate number of judging forms for judges to complete their task.
- Distribute entries and judging forms: contact judges to pick up entries and judging forms or gather them at your pre-determined meeting place for collective judging; make certain judges aren't related to contestants in the division they will be judging and names of contestants are not visible to judges on any entries; in the case of essays, photocopy fronts and blank out any names visible on the copies. With drawings, you can also make copies and distribute or you can have them judged in one place at one time being certain no names are visible.
- Collect judges' score sheets and entries: You or the judges, or others helping you, will tally judging scores to determine 1st, 2nd and 3rd place winners.
- Schedule presentation date: The scheduling of any local presentation and/or return of entries and prizes is at your discretion. You may want to present before sending the first-place winning entries to State or you may wait until after the Conference and present them all at the same time.
- Order prizes: send in your prize list order form to the ORTL office in time to allow for your order to be filled, mailed, and received by you in advance of any presentation you plan.

Submit all 1st place winning entries: send to ORTLEF Office to arrive no later than February 2, 2026.



FILM PRODUCTION & SHORT-FORM VIDEO INSTRUCTIONS

Preparation

- The ORTLEF State Office runs the Film Production and Short-Form Video Contest
 - Film production entries must not exceed 3 minutes in length and must be affirming of life in a creative way. Group entries are permitted and a prize will be awarded to the first-place winner in each of the following divisions: Youth (ages 10-13); Junior (ages 14-17); Adult (ages 18+).
 - Short-Form video entries are designed to engage viewers on different social media platforms. It must not exceed 60 seconds in length, must be vertically filmed, and must affirm life in a creative way. Individuals ages 14+ can participate, and group entries are permitted. A prize will be awarded to the first-place winner.
- Questions can be directed to the state coordinator by email (outreach@ortl.org) or phone 503-463-8563.
- All applications must be submitted to the state coordinator by **February 9, 2026**.

Promotion

- Deliver announcement posters to places of participation: distribute posters, application forms, and prize information to schools, churches, homeschool groups, religious education classes, and all that you've identified as participants or potential participants.
- Communicate procedures with Contest participant groups: include instructions to have the students write their name, county, school, phone number, and grade on the Local Contest Application.
- Encourage participation: mention the cash prizes and the display of winners' entries at the Conference; be sure to invite them to attend the Conference.
- **Perform follow-up calls/visits:** to encourage participation and answer any questions; this is something assistants can do, particularly with those groups they initially contacted.



O R A T O R Y I N S T R U C T I O N S

- Set your deadline. Keep in mind that the State deadline to submit the oratory winner is Monday, February 9, 2026.
- Write your name, phone number, email address, and your local deadline on the poster.
- Getting the word out is one of the most important parts of a successful contest: schools, churches, parents and students. You are developing advocates for life.
- Publicize contest, distribute posters, email, mail, person to person, youth groups, church announcements, home school groups, Christian schools, bookstores, social media, etc.
- You can deliver information to local radio stations for community news announcements; (if possible, arrange for an interview at the station). Local newspapers may also have a space for an announcement.
- Provide each student expressing interest in the oratory contest packet including:
 - o ORTLEF Contest Application
 - Oratory Contest Ballot
 - Speech Pointers
 - o CARS Criteria
- Arrange to have **3 judges** for the oratory contest. Arrange for an emcee and timekeeper.
- Please make sure that the contestants' speeches focus on abortion, euthanasia, infanticide, embryonic or adult stem cell research. They should address one of these topics directly, using other topics only as support.
- Prepare the required documents and send a qualified local winner to the State competition. Important:
 A copy of the winning speech must be sent to the office immediately after judging is complete.
- Send all final documents to be received in the office no later than February 9, 2026:
 - Local contest oratory entry form. All information must be legible.
 - Contestant's speech as presented at the local contest. Word document preferred. Small revisions may be made to the speech before the state competition. Please refer to the rules. If revisions are made, a final copy of the speech must be submitted to the state coordinator no later than February 9, 2026.
 - Contestant's biography: No more than 100 words written in third person.
 - Contestant's photo: Shot of head and shoulders only. Minimum dpi 250 jpg format. It must not be blurry.



CARS CRITERIA

PURPOSE: To set forth a guideline, determining if the information presented has been appropriated accurately.

Credibility

If a source is credible, it is: Trustworthy; the quality of evidence and argument is evident; the author's credentials are available; quality control is evident; it is a known or respected authority; it has organizational support. Goal: An authoritative source; a source that supplies some good evidence that allows you to trust it.

Some questions to ask to determine credibility:

- · Is there sufficient evidence presented to make the argument persuasive?
- · Are there compelling arguments and reasons given?
- · Are there enough details for a reasonable conclusion about the information?

Accuracy

If a source is accurate, it is: Up-to-date, factual, detailed, exact, comprehensive, and its purpose reflects intentions of completeness and accuracy.

Goal: A source that is correct today (not yesterday); a source that gives the whole truth.

In addition to an obvious tone or style that reveals carelessness with detail or accuracy, there are several indicators that may mean the source is inaccurate, either in whole or in part:

- \cdot No date on the document
- · Assertions that are vague or otherwise lacking detail
- \cdot Sweeping rather than qualified language (that is, the use of always, never, every, completely rather than usually, seldom, sometimes, tends, and so forth)
- \cdot An old date on information known to change rapidly
- \cdot A very one-sided view that does not acknowledge opposing views or respond to them

Reasonableness

If a source is reasonable, it is: fair, balanced, objective, and reasoned; there is no conflict of interest; there is an absence of fallacies or slanted tone.

Goal: A source that engages the subject thoughtfully and reasonably; a source concerned with the truth. Here are some clues to a lack of reasonableness:

- · Intemperate tone or language ("stupid jerks," "shrill cries of my extremist opponents")
- \cdot Over claims ("Thousands of children are murdered every day in the United States.")



CARS CRITERIA

- · Sweeping statements of excessive significance ("This is the most important idea ever conceived!")
- Conflict of interest ("Welcome to the Old Stogie Tobacco Company Home Page. To read our report, 'Cigarettes Make You Live Longer,' click here." or "When you buy a stereo, beware of other brands that lack our patented circuitry.")

Support


If a source is valid, it will have: Listed sources, contact information, and available corroboration; its claims will be supported; documentation will be supplied.

Goal: A source that provides convincing evidence for the claims made; a source you can triangulate (find at least two other sources that support it).

Some source considerations include these:

- · Where did this information come from?
- \cdot What sources did the information creator use?
- \cdot Are the sources listed?
- · Is there a bibliography or other documentation?
- \cdot Does the author provide contact information in case you wish to discuss an issue or request further clarification? \cdot
- What kind of support for the information is given?
- · How does the writer know this?

CARS Criteria developed by Robert Harris, Vanguard University of Southern California. Retrieved Nov.25, 2014 from: http://www.mhhe.com/socscience/english/allwrite3/seyler/ssite/seyler/se03/cars.mhtmlhttp://www.mhhe.com/socscience/english/allwrite3/seyler/ssite/seyler/se03/cars.mhtmlhttp://www.mhhe.com/socscience/english/allwrite3/seyler/ssite/seyler/se03/cars.mhtmlhttp://www.mhhe.com/socscience/english/allwrite3/seyler/ssite/seyler/se03/cars.mhtmlhttp://www.mhhe.com/socscience/english/allwrite3/seyler/ssite/seyler/se03/cars.mhtmlhttp://www.mhhe.com/socscience/english/allwrite3/seyler/ssite/seyler/se03/cars.mhtmlhttp://www.mhhe.com/socscience/english/allwrite3/seyler/ssite/seyler/se03/cars.mhtmlhttp://www.mhhe.com/socscience/english/allwrite3/seyler/se03/cars.mhtml



ORATORY SPEECH POINTERS

For Contestants:

The following tips are provided as advice and are meant to complement, not replace, Oratory Contest Rules. Contact the state coordinator with questions. (See also CARS Criteria).


CONTENT: The rules state that your speech should address one of these topics directly: abortion, euthanasia, infanticide, embryonic or adult stem cell research.

Organization is fundamental to writing a winning speech. Decide what type of speech you are presenting. Is it an informative or persuasive speech, or one that is a mixture of both? For each type of speech, you need to have a thesis. If you are presenting an informative speech, your thesis can be the objective conclusion of what scientific data has supported or proven, but tell the audience how this information is relevant to your main topic to help them understand why it is important. If you are presenting a persuasive speech, or one that is both persuasive and informative, what argument (thesis) does your speech prove?

An organized speech uses the **introduction** to state your thesis and then lay out the main points that you intend to cover, to show your listeners the information that you intend to give them or the main points of the argument that you will use to prove your thesis. The fewer main points there are, the easier it is for your listeners to remember what they are when you cover them in the body and then again in the conclusion of your speech.

You need to make your speech unique to catch the judges' attention. You can do this by beginning it with a 'hook'; for instance, an anecdote that will grab your audience's attention and make them interested in hearing more of what you have to say.

The **body of your speech** should expand on the main points which were laid out in your introduction. Provide evidence using up-to-date, factual information. Make it clear to the listeners where the information came from, including very general or subjective information, for example social attitudes or your personal feeling about a problem or solution. Providing objective information to support or prove things like attitudes or a solution to a problem strengthens your argument. Your speech should also use evidence that is convincing to a broad audience, i.e., including listeners who are pro-abortion and/or non-Christian.



ORATORY SPEECH POINTERS

Your **conclusion** should summarize the main points in order to show that they support your thesis. It should end on a memorable note. Finding a way to refer to the 'hook' again in your conclusion helps make your speech memorable and underscores your thesis or general message.


It is very important to keep the length of your speech within the limit of 5-7 minutes.

PRESENTATION:

It is recommended that you memorize your entire speech in order to concentrate on your delivery, (i.e., body movement, eye contact, audibility, rate of delivery) while you are speaking. You may use notes or a copy of the speech while you are speaking, however, if you rely on them too much, it may detract from your delivery and cause you to lose points. Memorizing your speech will also give you the appearance of being more prepared and confident than someone who has not. Your rate of delivery should be slow, loud, and you should enunciate your words. The use of some emotion and body movement (such as: hand gestures, head movement, eye contact, changing your stance or even moving to a different place in the front of the room) are necessary in order to keep you from appearing stiff, but moderation is best; too little or too much of any of the above can be distracting.

Audibility-Remember to make your voice loud enough so that the judges do not have to strain to hear you. It's easy for a speaker to hear their own voice, but it may not be easy for their listeners to hear them. Ladies, this is particularly important advice for you, as most gentlemen have a natural advantage in this area.

Good Luck!



TOP TIPS

For Coordinators:

★ Be persistent.

 \star Build relationships with local teachers, schools, and students.

 \star Invite past contest winners to speak to other students to encourage participation.

 \star Use your personal connections in local schools to find the best contact for contest information.

 \star Ask people to work with you and delegate tasks.


* Attend open houses at schools to invite students and teachers to participate and thank teachers that have previously been involved.


★ Organize a local award ceremony inviting all participants to be recognized for their efforts. This can be done before or after the state finals.

★ Stay organized. Purchase color coded pocket folders for each contest prizes: certificates, medals, ribbons, pins (e.g., green for oratory, blue for essay, white for drawing). This can be counted as a tax-deductible donation to ORTLEF. Just provide receipts and request documentation.

★ Post student artwork in the community. One group used the artwork to produce magnets, which were sold by a local right to life chapter at a fair booth.

★ Use multiple forms of communication, such as letters, social media posts, calls, and emails.





APPLICATION FORMS



OREGON RIGHT TO LIFE EDUCATION FOUNDATION



2026 THEME: Support Her, Protect Them

Please print on white 8.5x11in cardstock. Contestants draw on the back of this form

Drawings must incorporate the theme clearly and demonstrate originality. Prizes available at state level for 1st-3rd place winners in each age category — contact your contest coordinator for details.

County:		Deadline: January 16, 2026				ator:		
Grade:	ПК	1-2	3-4	5-6	7-8	9-10	11-12	
	Gra	phic Design (9-12)					
Name:					_ Phone	2:		
Address: _								_
					_ Birth	Date:		
School:								_
School Add	dress:							_
Contestan	t Signature							

By checking this box, you acknowledge and approve Oregon Right to Life and its entities to utilize at-will the submitted assets for promotional use both online and in print with attributes given in the following format [first name, last initial, county]. Promotional materials may include, but are not limited to, *Life in Oregon* newsletter, ORTL social media platforms, and ortl.org.

Parent Name (Print):

Parent Signature:



OREGON RIGHT TO LIFE EDUCATION FOUNDATION



- Essays must demonstrate an age-appropriate focus on protecting life from fertilization to natural death while incorporating the contest theme.
- Essays will be judged on general organization, grammar, clarity of message/theme, and originality. Prize money available at state level for 1st-3rd place winners of each age category contact your contest coordinator for specifics.
 Staple essays to this form. Complete 1 application form per entry

	 Essay Formatting: Has a title Must be neatly handwritten or typed Double-spaced with a 12.0 font Essay Requirements: 5th - 8th Grades 1-2 pages 9th - 12th Grades 2-3 pages
	Grade 🗍 5-6 🗍 7-8 🗍 9-10 🗍 11-12
Name	: Phone:
Addre	SS:
	Birth Date:
Schoo	l:
Schoo	I Address:
	stant Signature:
	By checking this box, you acknowledge and approve Oregon Right to Life and its entities to utilize at-will the submitted assets for promotional use both online and in print with attributes given in the following format [first name, last initial, county]. Promotional materials may include, but are not limited to, <i>Life in Oregon</i> newsletter, ORTL social media platforms, and ortl.org.
Parent	Name (Print):
	Signature:



OREGON RIGHT TO LIFE EDUCATION FOUNDATION



SHORT-FORM VIDEO CONTEST

ENTRY FORM

STATE DEADLINE: February 9, 2026

SHORT-FORM CONTEST GUIDELINES

- Short-form video is a video that engages viewers on different types of social media
- Each short-form video entry must affirm life in a creative way
- Group entries permitted
- Video entry must not exceed 60 seconds in length and must be vertically filmed
- Prize money available for the first-place winner

• Upload your videos to YouTube or Google Drive. Send the link along with this form to: outreach@ortl.org

Send on a flash drive with form to:
Attn: ORTLEF 4335 River Rd N Salem, OR
97303

*If you have any questions, feel free to reach out to the

ORTLEF state coordinator

at 503-463-8563*

Ages 14+

First place: \$300

Name:	Phone:
Address:	
Email:	
School (if applicable):	

By checking this box, you confirm that each person in the video consents to the use of the submitted video for at-will promotional use by Oregon Right to Life and its entities. Attribution is given in the following format [first name, last initial, county]. Promotional materials may include, but are not limited to, ortl.org, Youtube, ORTL social media platforms, and mention in the *Life In Oregon* newsletter.

Contestant signature:

The following page contains a sample video consent and release form you can use to collect permission to grant ORTL promotional rights from people featured in the video. This form is for your use (if chosen) and does not need to be submitted to ORTL.





I, _____, hereby grant Oregon Right to Life the permission to use my likeness, first name and last initial, voice, and any other identifiable attributes in connection with the short film video.

By signing this consent form, I acknowledge and agree to the following:

Grant of Rights: I grant Oregon Right to Life permission to upload the winning video to their YouTube page, social media pages, and website.

Use of Likeness: I consent to the use of my likeness, including but not limited to my image, voice, and appearance, as captured in the video, for promotional and marketing purposes related to the Pro-Life Student Contests, including its publication on Oregon Right to Life's official website, YouTube channel, and social media.

Duration of Consent: This consent shall remain valid indefinitely from the date of signing unless revoked by me, _________, in writing.

No Compensation: I acknowledge that I am not entitled to any monetary or other compensation for the use of my likeness as described in this consent form.

I have read this consent form and fully understand its contents. By signing below, I consent to using my likeness as described above.

First name, last name (printed)

Signature

Parent or Guardian consent if subject is under 18 years of age

First name, last name (printed)

Signature

	oregon right T			
Л	ENTR	Y FOR	?M	
	STATE DEA	DLINE: Febru	1ary 9, 20)26
	FILM PRODUC	TION CONTEST	GUIDELIN	IES
 Group ent Film must Prize mon Upload 	must affirm life in a creative tries permitted not exceed three minutes in ey available for 1st place winn your videos to YouTube or Google ik along with this form to: outread	length ners of each age cate Drive	rea coo egory Send on a t	you have any questions, feel free t ach out to the ORTLEF state ordinator at 503-463-8563* flash drive with form to: 4335 River Rd N Salem, OR 97303
_	Division (A _{ges} 10-13) 🔲 J place: \$300	unior Division (Age First place: \$400	_	Adult Division (Ages 18+) First place: \$500
Name:			_ Phone:	
Email:				
School (if applicat	le):			

By checking this box, you confirm that each person in the video consents to the use of the submitted video for at-will promotional use by Oregon Right to Life and its entities. Attribution is given in the following format [first name, last initial, county]. Promotional materials may include, but are not limited to, ortl.org, Youtube, ORTL social media platforms, and mention in the *Life In Oregon* newsletter.

Contestant signature:

The following page contains a sample video consent and release form you can use to collect permission to grant ORTL promotional rights from people featured in the video. This form is for your use (if chosen) and does not need to be submitted to ORTL.





I, _____, hereby grant Oregon Right to Life the permission to use my likeness, first name and last initial, voice, and any other identifiable attributes in connection with the short film video.

By signing this consent form, I acknowledge and agree to the following:

Grant of Rights: I grant Oregon Right to Life permission to upload the winning video to their YouTube page, social media pages, and website.

Use of Likeness: I consent to the use of my likeness, including but not limited to my image, voice, and appearance, as captured in the video, for promotional and marketing purposes related to the Pro-Life Student Contests, including its publication on Oregon Right to Life's official website, YouTube channel, and social media.

Duration of Consent: This consent shall remain valid indefinitely from the date of signing unless revoked by me, _________, in writing.

No Compensation: I acknowledge that I am not entitled to any monetary or other compensation for the use of my likeness as described in this consent form.

I have read this consent form and fully understand its contents. By signing below, I consent to using my likeness as described above.

First name, last name (printed)

Signature

Parent or Guardian consent if subject is under 18 years of age

First name, last name (printed)

Signature

LOCAL CONTEST ORATORY ENTRY FORM

County:

Deadline: _____


Coordinator:

ORATORY CONTEST GUIDELINES

- Open to any Oregon high school student in 11th-12th grade
- Must follow National Right to Life (NRLC) oratory contest guidelines
- First-place winner at the local level competes at state during the Oregon Right to Life Together We Advocate Conference on March 7, 2026 in Tualatin
- First-place winner at the state level receives \$600 in addition to a trip to the NRLC oratory contest, where they will compete to earn up to an additional \$1000
- Contestants are to research, write, and present an original pro-life speech that directly addresses one of the topics listed below **Choose one:**

Abortion	🔲 Eutha	anasia 🗌	Embryonic Stem Cell Research or Cloning	Infanticide
Name:			Phone:	
Address:				
Email:				te:
School:				
School Address:				
Contestant Signature:				
Parent Name (Print):				
Parent Signature:				





JUDGING FORMS



2026 Drawing Contest Judging Form

Drawing Number:_____ Grade(s):_____

Quality of Artwork: Consider level of artistic skill demonstrated.

1	2	3	4	5	6	7	8	9	10
Visua	Appe	al: Con	sider leve	el of creat	ivity, effo	rt, and sk	cill.		
1	2	3	4	5	6	7	8	9	10
Messa	nge/Th	eme:	Consider	how clea	arly "Supp	oort Her,	Protect T	hem" is d	lemonstrated.
1	2	3	4	5	6	7	8	9	10
Judge	's Initia	als <u>:</u>		Tota	al Scor	e:		_(Max	(imum: 30)
	202	26 Di	rawin	ig Co	ontes	t Jud	ging	Forr	n

Drawing Number:	Grade(s):
	Graue(S).

Quality of Artwork: Consider level of artistic skill demonstrated.

1	2	3	4	5	6	7	8	9	10	
Visua	l Appe	eal: Co	nsider lev	el of crea	ativity, eff	ort, and s	kill.			
1	2	3	4	5	6	7	8	9	10	
Messa	age/Tl	neme:	Conside	er how cle	early the	theme "S	upport H	er, Protec	t Them" is	demonstrat
1	2	3	4	5	6	7	8	9	10	
Judge's	s Initia	ls <u>:</u>	s <u>:</u> Total Score:						imum:	30)


2026 Oregon Right to Life Essay Contest Judging Form							
Maximum Points Allowed		Judge's Score	Name of Judge:				
onclusion-	25		Comments:				
e/theme	25						
Originality							
age	25						
	Y/N						
Maximum Points Allowed							
	Maxim Points All onclusion- e/theme age	Maximum Points Allowed onclusion- 25 e/theme 25 25 age 25 Y/N	Maximum Points AllowedJudge's Scoreonclusion-25e/theme25age25Y/N				

2026 Oregon Right to Life Essay Contest Judging Form							
Essay Number: Maximu Grades: Points Allo			Judge's Score	Name of Judge:			
Effective introduction and conclusion- general organization				Comments:			
Focus and clarity of messa	ge/theme	25					
Originality		25					
Grammar, spelling, word u	sage	25					
Fulfilled page requirement		Y/N					
Maximum Points Allowed							

2026 ORATORY CONTEST BALLOT

Speaker Name

Please Note: 10 is the highest score in each area		Time	
31-35 26-30	Very Good Speech Good Speech Average Speech Poor Speech		
Introduction		Score	
How well is the speech laid out in the beginning? Does it have a clear thesis? Does it make you want to hear more?			
Content		Score	
	cal, clear organization? Good word re to the topic and substantiated by life message?		
Presentation		Score	
Is there appropriate eye contact, audibility, rate of delivery, fluency, voice inflection, gestures, pronunciation, appearance, a general sense of confidence, etc.?			
Conclusion		Score	
Does the conclusion sum up the main points of the speech?			
Judge's Signature		Total Score	
		Updated 5.20.25	



PRIZE ORDER FORM



ORTLEF Prize Order Form 2026


Please fill in the quantities below and send this to the ORTL office with the number of ribbons, pins & certificates you anticipate needing for your local contest.

<u>All Students</u> receive a ribbon: 1st, 2nd, 3rd OR a participation ribbon for those who did not place 1st, 2nd, or 3rd. <u>All Students</u> should also receive a certificate. **Please order a few extra certificates for possible 'do-overs'.**


County/Area			
First place ribbons Second place ribbons Third place ribbons			
First-Gold PF PinsSecond-Silver PF PinsThird-White PF Pins			
Participation ribbons for ALL not placing 1 st , 2 nd or 3 rd			
Certificates for both winners AND participants			
Total number of <u>Students</u> participating:			
Total number of Entries received: Drawing Essay Oratory			
The Local Contest Deadline: Jan.16, 2026			
Date County Prizes needed:			
Mail prizes to (N <u>ame)</u> :			
Address:			

Please email this information to outreach@ortl.org at least 2 weeks prior to the date you need your prizes to arrive.

Phone: 503-463-8563 Address: 4335 River Rd. N. Keizer, OR 97303



PROMO DOCUMENTS



29

student pro-life contests

DRAW | WRITE | SPEAK | DESIGN | FILM

Opportunities for all grade levels!

Win at the local level and move on to the state level for

CASH PRIZES!

Visit <u>ortl.org/contests</u> for more details!

THEME: SUPPORT HER, PROTECT THEM





OREGON RIGHT TO LIFE EDUCATION FOUNDATION ANNUAL PRO-LIFE CONTESTS

THIS YEAR'S THEME:

SUPPORT HER, PROTECT THEM

DRAW

WRITE

All artwork must be original, incorporate the contest theme, and be completed on the original form on cardstock.

DIVISIONS

GRAPHIC DESIGN

KINDERGARTEN 1ST-2ND GRADE 3RD-4TH GRADE 5TH-6TH GRADE 7TH-8TH GRADE 9TH-10TH GRADE

11TH-12TH GRADE

SPEAK

9TH-12TH GRADE WIN UP TO \$500

DIVISIONS

5TH-6TH GRADE 7TH-8TH GRADE 9TH-10TH GRADE 11TH-12TH GRADE

message, and originality.

WIN UP TO \$500

VIDEO

First place winner of local contest will compete in the state contest at the Together We Advocate Conference in Tualatin on March 7, 2026.

Winner will give their speech at the conference and earn an expense paid trip to compete in the National Right to Life oratory contest - location TBD.

Division

11th-12th Grade

Speech must directly address one of the following topics: Abortion

WIN UP TO

\$600

Infanticide

Euthanasia

Stem Cell Research

Film production and Short-Form video categories available. All videos can be sent digitally via link or mailed flash drive. Group entries are permitted. Does not need to follow theme but must affirm life in a creative way.

Divisions

Youth: Ages 10-13 Junior: Ages 14-17 Adult: Ages 18+

WIN UP TO \$500

STATE ONLY COMPETITION

Essays must incorporate the contest theme and will be

judged on general organization, grammar, clarity of

For more information contact your contest coordinator or the ORTL office at outreach@ortl.org, 503-463-8563



OREGON RIGHT TO LIFE EDUCATION FOUNDATION **2026 STATE CONTEST** ITS

CASH PRIZES,	AWARDS,	AND ACK	NOWLED	GEMEN

DRAWING		
1st	2nd	3rd
\$25	\$20	\$15
\$35	\$30	\$25
\$55	\$50	\$45
\$75	\$70	\$65
\$150	\$125	\$100
\$300	\$250	\$200
\$500	\$400	\$300
	1st \$25 \$35 \$55 \$75 \$150 \$300	1st 2nd \$25 \$20 \$35 \$30 \$55 \$50 \$75 \$70 \$150 \$125 \$300 \$250

GRAPHIC DESIGN (GR 9-12)

1st	\$300
2nd	\$200
3rd	\$100

ESSAY

	lst	2nd	3rd
5th-6th	\$75	\$70	\$65
7th-8th	\$150	\$125	\$100
9th-10th	\$300	\$250	\$200
11th-12th	\$500	\$400	\$300

ORATORY (Grades 11-12)

1st place winner receives an expense paid trip to compete at the National contest for additional cash prizes of up to \$1000. 1st, 2nd, and 3rd place winners will receive a trophy.

1st	\$600
2nd	\$500
3rd	\$400

VIDEO PRODUCTION

1st place winners of each age category will have their video featured at the 2026 Together We Advocate Conference.

Youth Division (Ages 10-13)	\$300		
Junior Division (Ages 14-17)	\$400		
Adult Division (Ages 18+)	\$500		

SHORI-FORM VIDEO

1st place winner will have their short-form video featured at the 2026 Together We Advocate Conference.



Email: outreach@ortl.org

Participants must first enter their local contest by January 16, 2026; visit ortl.org/contests for entry information. First-place winners in local competitions will be submitted to the state contest. All first, second, and third place winners at state level from each age category will receive a monetary gift, rosette ribbon, medal, and a precious feet